

ASX Announcement 24 November 2021

#### **AGM Presentation**

Castile Resources Limited (ASX:CST) (Castile or the Company) advises that the Company will give a presentation at the annual general meeting today. The presentation is attached to this annuancement.

The Company will also provide an update in respect to the Rover 1 project as set out in the video presentation available on the Company's website at: <a href="https://www.castile.com.au/projects/rover-project/">https://www.castile.com.au/projects/rover-project/</a>

This announcement has been authorised by the Board of Castile Resources Limited.

For further information please contact:

Sebastian Andre info@castile.com.au

# **Castile Resources Limited Buried Treasure in the Territory 2021 AGM Shareholders Update**

# **Compliance & General Disclaimer**



#### COMPETENT PERSONS STATEMENTS

The information in this report that relates to Exploration Results and Mineral Resources and Exploration Data is based on, and fairly and accurately represents, information and supporting documentation compiled by Mr. Jake Russell B.Sc. (Hons) MAIG and Mr Mark Savage who each have sufficient experience which is relevant to the styles of mineralisation, the types of deposit under consideration and to the activities being undertaken to qualify as a Competent Person as defined in the 2012 Edition of the "Australasian Code for Reporting of Exploration Results, Mineral Resources and Ore Reserves (JORC 2012)". Mr Russell is a Member of the Australian Institute of Geoscientists and is a Director of Castile Resources Limited and is eligible to and may participate in any short-term and long-term incentive plans of the Company as disclosed in its annual reports and disclosure documents. Mr Savage is a Member of The Australasian Institute of Mining and Metallurgy and a full time employee of Castile. Mr Russell and Mr Savage each consent to the inclusion in this report of the matters based on this information in the form and context in which it appears.

#### GENERAL DISCLAIMER

This presentation has been prepared by Castile Resources Limited. It should not be considered as an offer or invitation or inducement to subscribe for the purchase of any securities in the Company. This presentation may contain forecasts and forward-looking statements. Such forecasts, projections and information are not a guarantee of future performance, involve unknown risks and uncertainties. Actual results and developments may differ materially from those expressed or implied. Castile has not audited or investigated the accuracy or completeness of the information, statements and opinions contained in this presentation. Accordingly, to the maximum extent permitted by applicable laws, Castile makes no representation and can give no assurance, guarantee or warranty, express or implied, as to, and take no responsibility and assume no liability for, the authenticity, validity, accuracy, suitability or completeness of, or any errors in or omission, from any information, statement or opinion contained in this presentation.

This overview of Castile does not purport to be all inclusive or to contain all information which its recipients may require in order to make an informed assessment of the Company's prospects. You should conduct your own investigation and perform your own analysis in order to satisfy yourself as to the accuracy and completeness of the information, statements and opinions contained in this presentation before making any investment decision.

The information in this presentation is general in nature and does not purport to be complete. This presentation is not a prospectus, disclosure document or other offering document under Australian law or under the laws of any other jurisdiction. This presentation is provided for information purposes and does not constitute an offer, invitation, inducement or recommendation to subscribe for or purchase securities in Castile Resources in any jurisdiction.

#### PREVIOUSLY REPORTED INFORMATION

This presentation refers to information previously announced to the ASX, including mineral resource estimates and exploration results announced to the ASX on 12 February 2020 in its Prospectus dated 3 December 2019, and exploration results announced to the ASX on 14 and 20 October 2020 and also on 2 November 2020 and ASX:CST Announcement 26 November 2020 "Castile Resources Drilling Program Update" and ASX Announcement 24 May 2021 "High Grade Gold and Copper Results in Drilling at Rover 1", ASX Announcement 23 June 2021 "Latest Hits Expand High Grade Gold Zone at Rover 1", ASX:CST August 23, 2021 "More Bonanza Gold Hits Expand Rover 1", ASX:CST August 23, 2021 "Section 12, 2021 "Castile Resources Drilling Program Update" and ASX:CST November 19 2021 "Additional Environmentally Sustainable Product at Rover 1".

The Company confirms that it is not aware of any new information or data that materially affects the information included in the original market announcements or this presentation, and that all material assumptions and technical parameters underpinning the mineral resource estimates continue to apply and have not materially changed.

This presentation was released on 24 November 2021 and was authorised for release by the Board of of Castile Resources Limited Castile Resources Limited – Level 7, Ashton Chambers, 189 St Georges Terrace, Perth WA 6000.

# Strong Cash Position for Exploration and Development

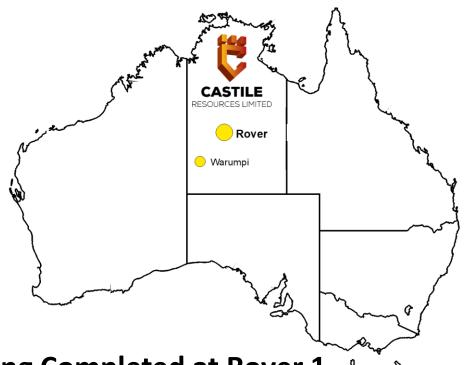




ASX Code CST
Shares on Issue 199.7M
Share Price A\$0.23

Market Cap A\$46M

Cash as at 30/09/21 A\$8.9M



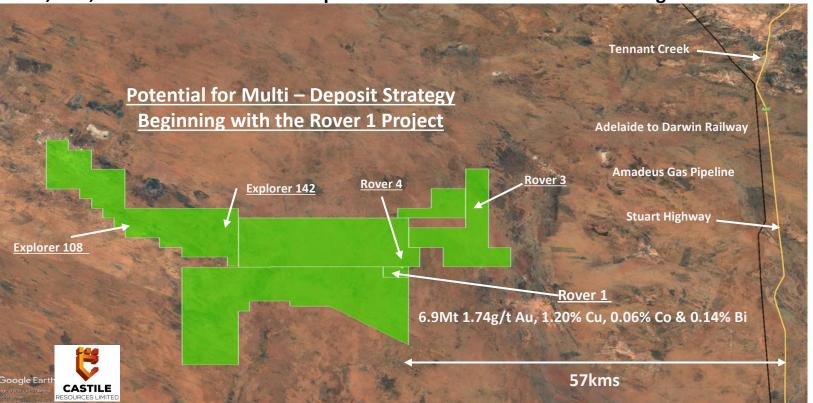
2021 Resource Definition Drilling Completed at Rover 1

www.castile.com.au

# The Rover Mineral Field **Surrounding Infrastructure and Resources**



Gas, Rail, Road and Commercial Airport within a rich Prolific Goldfield Region



# Rover 1 – A Spectacular High Grade Gold Copper (IOCG) Deposit



#### **Gold Intercepts**

10m @ 47.97g/t Au

7m @ 125.93 g/t Au from 542m in WGR1D034

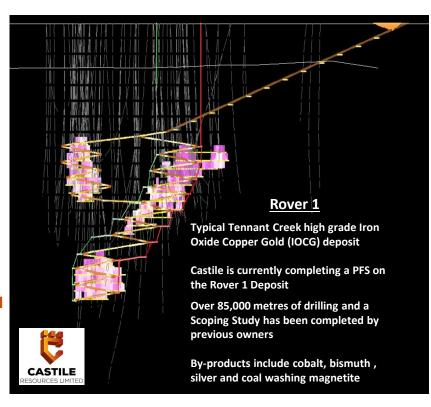
20m @ 32.61 g/t Au from 469m in WGR1D003

23m @ 13.22 g/t Au from 833m in WGR1D059-2A1

22.75m @ 21.89 g/t Au from 499m in WGR1D002-5

12m @ 58.40 g/t Au from 555m in WGR1D002-5

www.castile.com.au



#### **Copper Intercepts**

21m @ 6.86% Cu from 469m in WGR1D011

27m @ 4.75% Cu

27m @ 3.26% Cu from 935m in WGR1D055-1

30.2m @ 4.46% Cu from 827m in WGR1D059-2A1

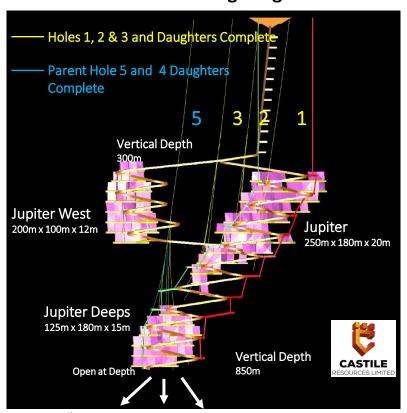
42m @ 4.10%Cu from 360m in R1ARD30

29m @ 3.60% Cu

#### Rover 1 – 2021 Resource Definition drilling nearing completion



#### **2021** Rover 1 Drilling Program



### **Highlights from Castile Drilling Program**

#### **Hole 20CRD001**

30.4m @ 35.6 g/t Au with 1.46% Cu inc 13.2m @ 76.27g/t Au with 1.16% Cu

#### Hole 21CRD001A

31.7m @ 8.6g/t Au with 0.8% Cu inc 11.5m @ 17.2 g/t Au with 1.1% Cu

#### **Hole 21CRD005**

42.2 m at 3.5% Cu with 2.1g/t Au inc 13.5 m at 7.5% Cu with 4.5g/t Au inc 2.5m at 12.9% Cu with 16.5g/t Au

### **Key Minerals and a Density Modifying Industrial Mineral Magnetite Product**



# **Key Minerals**

Gold





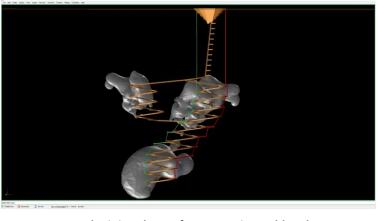


# **By-Products**

Magnetite



Density Modifying Industrial Mineral (Coal Washing)



Proposed mining shapes for magnetite, gold and copper

#### **Cobalt**



Battery Mineral Utilised for Lithium-ion batteries.

#### **Bismuth**



Used in Chemicals and Medicines Lead replacement

Peko Rehabilitation Project Ltd was the most recent company to export a coal washing magnetite product from Tennant Creek to India


# **Rover 1 – Metallurgical Testing Confirms Additional By-Products**

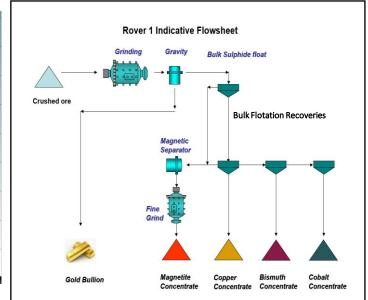


# **Gravity and Bulk Flotation Recovery**

Commodity	Gold	Copper	Cobalt	Bismuth		
Gravity Recovery	21.4%					
Bulk Flotation Recovery	72.4%	97.8%	88.0%	89.7%		
RECOVERY	93.8%	97.8%	88.0%	89.7%		

Metallurgy Testing supervised by METS Engineering in ALS Laboratories





#### **Industrial Mineral Magnetite By-Product at Rover 1**



#### **Rover 1 Test Results**

Rover 1 can produce a saleable high-grade density modifying industrial mineral to the following specifications:

Sample	Magnetite Fe <sub>3</sub> O <sub>4</sub> %	Al <sub>2</sub> O <sub>3</sub> (%)	SiO <sub>2</sub> (%)	Total Fe (%)	FeO (%)	SG	
P <sub>60</sub> 53mm Concentrate	96.6	0.33	2.99	66.0	28.8	4.8	
P <sub>95</sub> 53mm Concentrate	96.4	0.26	2.05	67.3	30.1	4.9	

Magnetite is used to produce a dense medium separation slurry for coal washing, mineral processing and recycling of metals and plastics.



#### **Standard Industry Classifications and Specifications**

#### **Maxfine Grade**

96-99% – Passing 45 micron

98-100% - Passing 53 micron

#### **Ultrafine Grade**

90-95% - Passing 45 micron

95-99% - Passing 53 micron

Testing was supervised by METS Metallurgy and performed by ALS Laboratories according to Australian Standard 4156.3-2008 (Coal Preparation, Part 3 L Magnetite for coal preparation plant use – Test Methods)

## **Rover 1 – Potential for Environmentally Sustainable Mining**



Rover 1 Mining Studies are analysing the possibility of solar power options for the processing plant and an electrified underground haulage mining fleet



**Solar Farm Utilising HVDC Cables** 





# Strong NT Government Support and Community Engagement CASTILE



NT Chief Minister The Hon. Michael Gunner Site Visit



NT Mining Minister The Hon. Nicole Manison Site Visit





Castile has donated Sporting Equipment to all schools within the entire Barkly Region

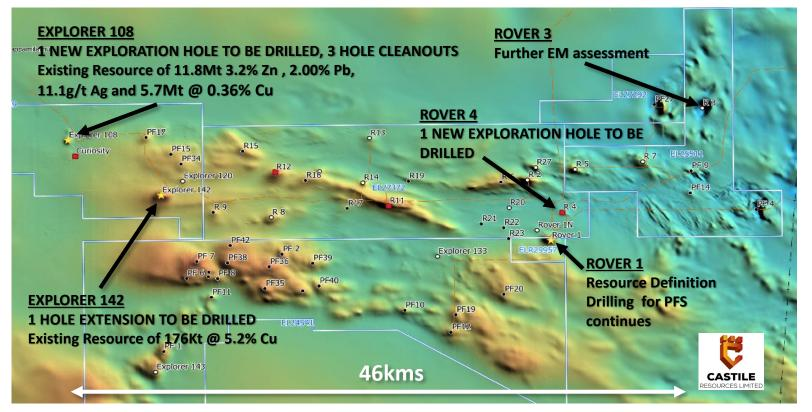


MLA for Barkly Region Steve Edgington and Deputy Mayor of Tennant Creek Ronald Plummer Site Visit

# **Regional Targets Prepared and Scheduled for DHEM**

# CASTILE RESOURCES LIMITED

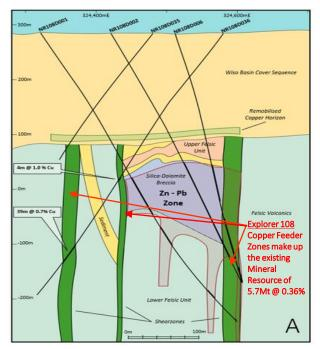
# **2021** Drilling Program for Regional Targets



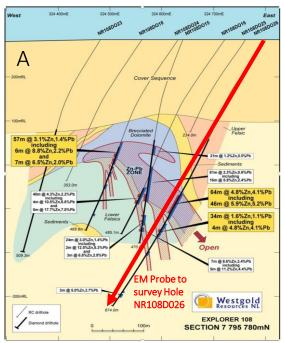
## Explorer 108 – The Treasure Hunt for the Primary Copper Source



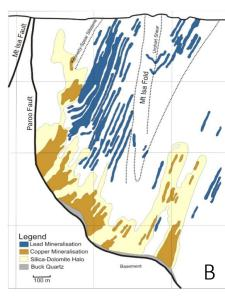
# Explorer 108 - Copper Feeder Zones surrounding the huge lead/zinc deposit – where is the copper coming from? The primary copper source at Mt Isa was discovered beneath the lead/zinc deposit



Current Resource at Explorer 108 11.8Mt 3.2% Zn, 2.00% Pb, 11.1g/t Ag with 5.7Mt 0.36% Cu



EM Probe to go down hole into NR108D026 at Explorer 108 to survey for anomalies beneath the lead/zinc deposit




#### Mt Isa Simplified Section

Explorer 108 and Mt Isa are 700kms apart and share the same Tectonic Setting, Host Rocks, Structural Controls and Mineralisation Style with the Primary Copper source situated beneath the lead/zinc deposit

# Explorer 142 – DHEM to survey and drill test for Gold Anomalies





Explorer 142: Regional Magnetic TMI over existing drilling and identified ironstones The magnetic anomaly is of a similar size and intensity as Rover 1 Only a fraction of the ironstone has been identified to date. Ironstone is open to west and down dip. Gold rich 'root zone' to be discovered. Rover 1: Regional Magnetic TMI over existing drilling and identified ironstones Scaled to provide a direct comparison with Explorer 142 Rich gold zone in the 'root zone' of ironstones

## **Experienced Board & Management**



#### Peter Cook Non-Executive Chairman

Mr Cook is a geologist BSc (App Geol 1983), mineral economist (MSc Min Econ 1995 WASM) and highly experienced veteran of the Australian resource sector. He is currently the Managing Director of Westgold and has more than a decade of association with the Company and its assets. Mr Cook has substantial experience in the exploration, development, mining, construction, permitting and financing of development projects within Australia as well as the corporate management of listed public entities.

#### Mark Hepburn Managing Director

Mr Hepburn has a degree in Economics and Finance (B.Econ. & Fin 1992 UWA) and has been a member of the Australian Institute of Company Directors since 2008. He has significant experience in institutional stockbroking, corporate transactions and the management and corporate development of public companies. He brings 28 years of substantial financial markets experience in the resources sector to Castile Resources. Mr Hepburn is also a Non-Executive Director of ASX listed lithium and gold explorer Firefinch Limited after an acting role as CEO where he oversaw the company's refinancing and corporate re-structuring. He was also on the board of ASX listed Indonesian gold developer Sihayo Resources until November 2018.

#### John Braham Non-Executive Director

Mr Braham is an experienced Mining Finance and Investment professional having a 24-year career with Macquarie Bank until 2017. For the last 11 years of his service, he was an Executive Director and co-head of Macquarie's Global Mining and Finance Division. Mr Braham has vast experience in the provision of debt and equity to mining, exploration and development companies, worldwide. Mr Braham brings Castile a set of finance and corporate skills to greatly assist with its future financing and development needs. Since November 2018, Mr Braham has served as Managing Director of the ASX listed and South American focused Equus Mining Limited and is currently an NT Government Mineral Task Force Member.

#### Jake Russell Non-Executive Director

Mr Russell is a geologist B.Sc. (Hons) MAIG with circa 20 years of experience in exploration, mining, resource development and management. He is currently the group Chief Geologist of Westgold Resources Limited and prior to its demerger from Metals X Limited, he was the Group Chief Geologist of Metals X Limited. Mr Russell brings Castile a second to none knowledge of the assets of Castile and a high degree of technical expertise in their exploration, resource development and exploitation.

#### Michael Poepjes Mining Engineer

Mr Poepjes is a Mining Engineer (B Eng) a Mineral Economist (MSc [Min Econ]) and holds a Master's Degree in Business Administration (MBA). Mr Poepjes has over twenty years of experience in the mining industry working in gold, copper and tin across Australia in both Corporate and Operational roles. Mr Poepjes previous role was the Chief Operating Officer for Millennium Minerals. Prior to Millennium Minerals, he was the Group Mining Engineer for Metals X (which included the Westgold and Castile assets) for seven years.

#### Mark Savage Geology Manager

Mr Savage is a geologist B.Sc. (Hons) MAusIMM with more than 20 years of experience in exploration, resource development and mining brings a wealth of experience to Castile having worked previously for Metals X, RNI and Apex Minerals on pre-development assets.

www.castile.com.au — \_\_\_\_\_

#### **Investment Highlights**



#### Castile Resources - The ASX's Newest Gold Copper Explorer & Developer

- 1. Extensive portfolio in the highly prolific Tennant Creek gold copper province region in the Northern Territory
- 2. Strategic focus on exploration & development at Rover 1 with experienced Board & Management
  - Fully funded 10,000m of drilling planned for 2021 with Resource Definition and high impact exploration targets
  - High-grade gold/copper polymetallic orebody at Rover 1 now includes significant high value magnetite product
  - Ongoing Pre-Feasibility Study at Rover 1 now includes significant high value magnetite product
  - Opportunities for Environmentally Sustainable Mining with a Solar Powered Plant and Electrified Mining fleet
  - Regional "Hub and Spoke" Strategy underway as DHEM begins on Castile owned nearby deposits with existing resources
- 3. Significant Upcoming News Flow:
  - September to December 2021 Ongoing Drilling Results from Rover 1 and regional targets
  - December 2021/March Quarter 2022 Preliminary Mining Studies and Pre-Feasibility Studies Results



## **Mineral Resource Statement**



#### CASTILE RESOURCES LTD

INDEPENDENT TECHNICAL ASSESSMENT REPORT - ROVER AND WARUMPI PROJECTS



Table 3: Rover Project consolidated Mineral Resources (Rover 1, Explorer 108 and Explorer 142 deposits)

	Gold			Silver			Copper			Bismuth			Cobalt			Lead			Zinc		
Project	kt	Grade (g/t)	koz Au	kt	Grade (g/t)	koz Ag	kt	Grade	kt Co	kt	Grade	kt Bi	kt	Grade	kt Co	kt	Grade	kt Pb	kt	Grade	kt Zn
Indicated																					
Explorer 108				8,438	14.32	3,886	5,689	0.36%	20.3							8,438	2.05%	172.8	8,438	3.41%	288.1
Explorer 142																					
Rover 1	3,618	1.49	173	3,618	2.13	248	3,618	1.06%	38.3	3,618	0.17%	6.2	3,618	0.05%	1.8						
Subtotal	3,618	1.49	173	12,056	10.66	4,134	9,307	0.63%	58.7	3,618	0.17%	6.2	3,618	0.05%	1.8	8,438	2.05%	172.8	8,438	3.41%	288.1
Inferred																					
Explorer 108				3,430	3.32	366										3,430	1.88%	64.3	3,430	2.81%	96.5
Explorer 142	176	0.21	1				176	5.21%	9.2												
Rover 1	3,282	2.02	213	3,282	2.00	211	3,282	1.36%	44.6	3,282	0.10%	3.3	3,282	0.07%	2.3						
Subtotal	4,458	1.93	214	6,712	2.67	577	3,458	1.56%	53.8	3,282	0.10%	3.3	3,282	0.07%	2.3	3,430	1.88%	64.3	3,430	2.81%	96.5
Total																					
Explorer 108				11,868	3.32	4,252	5,689	0.36%	20.3							11,868	2.00%	237.2	11,868	3.24%	384.6
Explorer 142	176	0.21	1				176	5.21%	9.2												
Rover 1	6,900	1.74	386	6,900	2.07	459	6,900	1.20%	83.0	6,900	0.14%	9.4	6,900	0.06%	4.1						
GRAND TOTAL	7,076	1.70	388	18,768	7.81	4,710	12,765	0.88%	112.5	6,900	0.14%	9.4	6,900	0.06%	4.1	11,868	2.00%	237.2	11,868	3.24%	384.6